RI Department of Environmental Management

# **Division of Marine Fisheries**

# **PRE-HEARING WORKSHOP**

October 29, 2018



### <u>Marine Fisheries Informational Workshop –</u> <u>Rules of Engagement</u>

- RIDMF staff will provide presentation on each of the proposed regulation amendments
- Discussion will ensue upon completion of each presentation;
- Discussion should focus on:
  - Understanding of the rationale behind each of the proposed amendments;
  - Recommendations of alternatives.
- IMPORTANT! The workshop discussion is *not* an official public record. Please offer your preferred option(s) and comments for the public hearing record during the public hearing on November 19<sup>th</sup>
- Public comment period will be from November 2 through December 1



### **Workshop/Public Hearing Items**

- 1. 2019 commercial black sea bass management
- 2. 2019 commercial scup management
- 3. 2019 commercial summer flounder management
- 4. 2019 commercial and recreational Tautog management

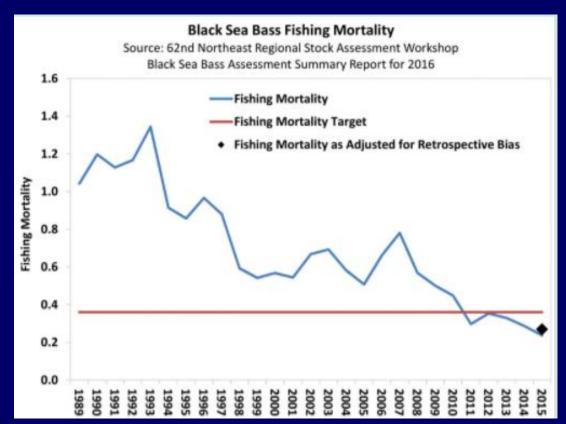


- Summary of Stock Status.
- 2018 Rhode Island Commercial Fishery Performance.
- Division recommendations for 2019
  management.



#### Stock Status:

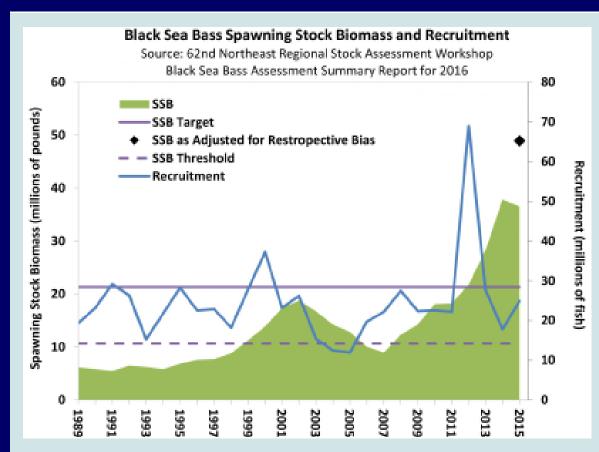
- Benchmark Stock Assessment in 2016.
- Black sea bass is not overfished nor experiencing overfishing relative to biological reference points.
- Fishing mortality (F) was estimated to be 0.27 in 2015, well below the threshold F reference point = 0.36.
- There is no new info since this assessment, everything based on projections.



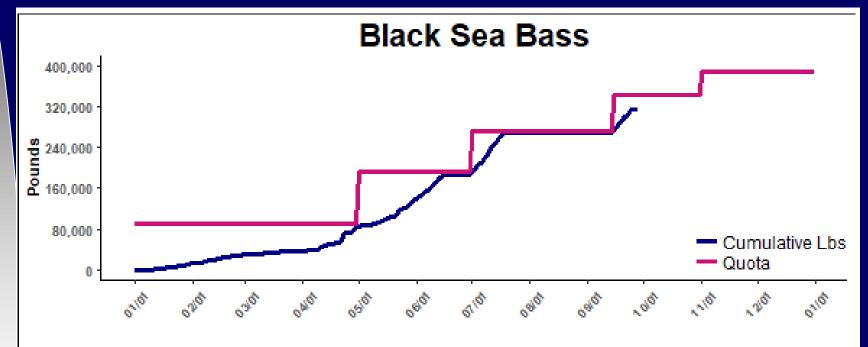


#### Stock Status cont'd:

- Spawning stock biomass (SSB) estimated to be 48.9 m lbs in 2015, 2.3X above the SSB reference point = 21.3 m lbs.
- 2014 year class currently estimated to be ≈ 24.9 million fish, around average, new info suggests strong 2015 year class.
- Status quo quota expected in 2019.
  - Update schedule in 2019.



• **<u>2018 Fishery Performance:</u>** Despite doubling the quota, still have numerous fishery closures in 2018.



Status: Open Total Quota: 387,200 Sub Period Quota: 72,627 Percent Remaining: 37 %



#### 2019 Management:

• Option 1: Status quo/maintain 2018 management. parameters.

Min. size	Season	Allocation	Starting Poss. limit (vsl/day)
11"	Jan 1 – Apr 30	25%	500 (vsl/week)
	May 1 – June 30	25%	50 (vsl/day)
	July 1 – July 31	19.5%	50 (vsl/day)
	Aug. 1 – Sept. 14	Closed	
	Sept 15 – Oct 31	19.5%	50 (vsl/day)
	Nov 1 – Dec 31	11%	50 (vsl/day)



**Note:** There was an initial indication that the winter aggregate impacted catch rates, but 2017 and 2018 seasons performed well. Aggregate pilot will take place in 2019; further info forthcoming.

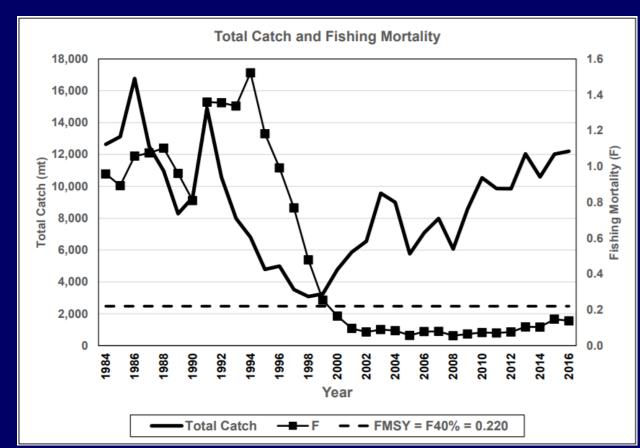
- Summary of Stock Status.
- 2018 Rhode Island Commercial Fishery Performance.
- Division recommendations for 2019 management.



#### Stock Status:

- Benchmark Assessment in 2015, assessment update in 2017.
- Scup is not overfished, nor experiencing overfishing relative to biological reference points.

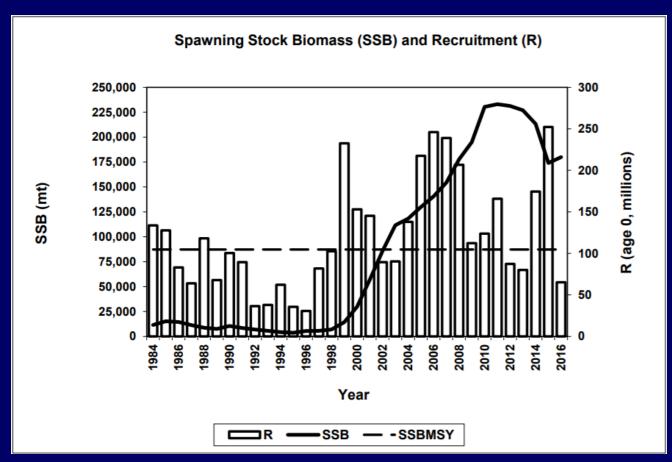
 Fishing mortality (F) was estimated to be 0.139 in 2016, below the threshold F reference point = 0.22.





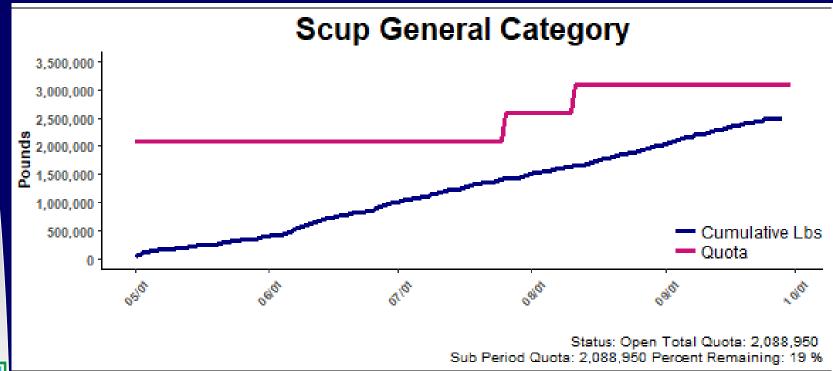
#### <u>Stock Status cont'd:</u>

- SSB estimated to be 397 m lbs in 2016, above the SSB reference point = 192.47 m lbs and above the SSB threshold = 96.23 m lbs.
- The 2016 year class is currently estimated to be ≈ 60 million fish, around average.
- Increase in quota expected in 2019.





• Fishery performance 2018: To date in 2018, no commercial fishery closures.





#### • 2019 Management:

#### Option 1: Status quo/maintain 2018 management.

Min. size	Seasons	Sub- periods	Quota	Starting Poss. limit
9"	<u>Winter I:</u> (1/1 – 4/30)		Coastwide	50,000 lbs/vsl/day
	<u>Summer – Fall:</u> (5/1 – 9/30)	Gen. Cat. Summer	40% of sub- period quota	10,000 lbs/vsl/wk
		Floating Fish Traps	60% of sub- period quota	Unlimited
	<u>Winter II:</u> (10/1 - 12/31)		Coastwide	2,000/28,500 lbs/vsl/day*



\* Winter II possession limit begins at 2,000 lbs/vsl/day; change to 28,500/day after Winter I roll over calculated.

# **Commercial Summer flounder**

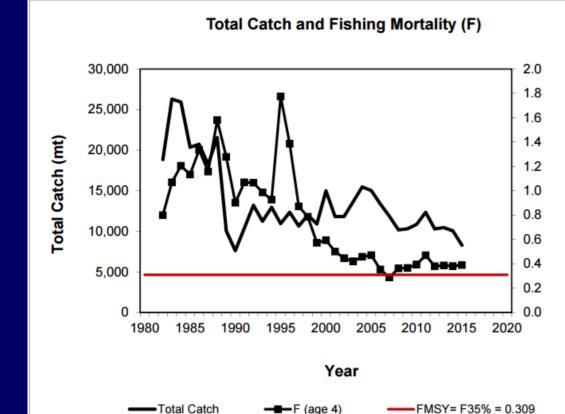
- Summary of Stock Status.
- 2018 Rhode Island Commercial Fishery Performance.
- Division recommendations for 2019 management.



### **Commercial Summer Flounder**

#### Stock Status:

- Assessment update in 2016 based on SAW/SARC 57 assessment.
- The summer flounder stock is not overfished, but overfishing was occurring relative to biological reference points.
- Fishing mortality was estimated to be 0.390 in 2015, above the threshold F reference point = 0.309 (also above F target = 0.255).
- Benchmark underway.



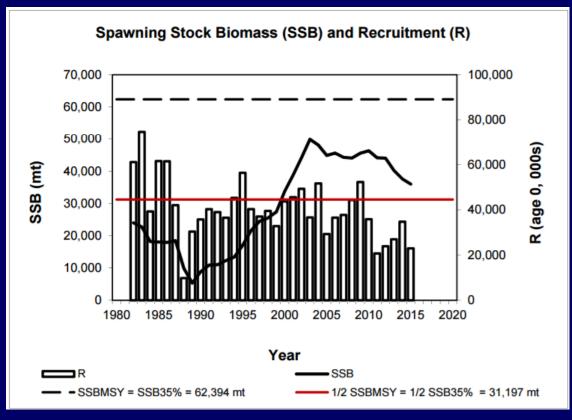
( age 4)



### **Commercial Summer Flounder**

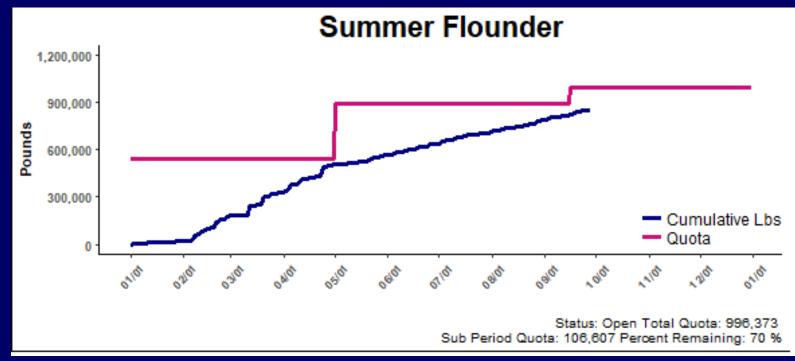
#### <u>Stock Status cont'd:</u>

- SSB estimated to be 79.9 m lbs in 2015, below SSB reference point = 137.6 m lbs but above the SSB threshold = 66.2 m lbs.
- The 2015 year class is currently estimated to be about 23 million fish, well below the average of 41 million fish.
  - Retrospective pattern in recruitment evident, the 2008 and 2009 large year classes have dropped significantly in recent updates.
- Given previous specification setting, an increase in quota is predicted for 2019, could be modified, pending assessment.



# **Commercial Summer Flounder**

• Fishery performance 2018: No commercial fishery closures to date in 2018 (possession limit increase from 50/day to 100/day on 8/27).





## **Commercial Summer flounder**

#### • 2019 Management:

#### Option 1: Status quo/maintain 2018 management.

Min. size	Season	Allocation	Days closed	Starting Poss. limit
9"	Winter (1/1 – 4/30)	54%	Open 7 days/wk	100 lbs/day
	Summer (5/1 – 9/15)	35%	Fri/Sat/Sun	50 lbs/day
	Fall (9/16 – 12/31)	11%	Open 7 days/wk	100 lbs/day
	2/5 – 4/30	Agg. Program	Open 7 days/wk	1,500 lbs/2 wks



# **Tautog**

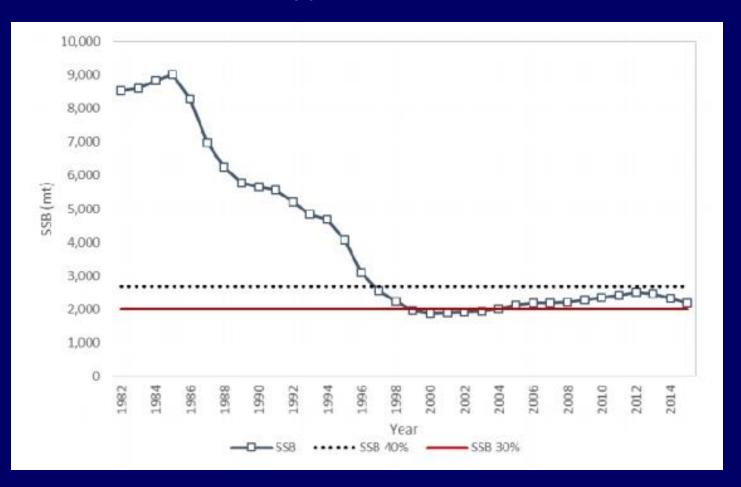
- Summary of Stock Status.
- 2018 Rhode Island Commercial Fishery Performance.
- Current Management
- Division recommendations for 2019 management.



#### **Tautog**

#### <u>Stock Status:</u>

- SSB estimated at 2,196mt (target 2,684 threshold 2,004).
- SPR Reference Points approved.





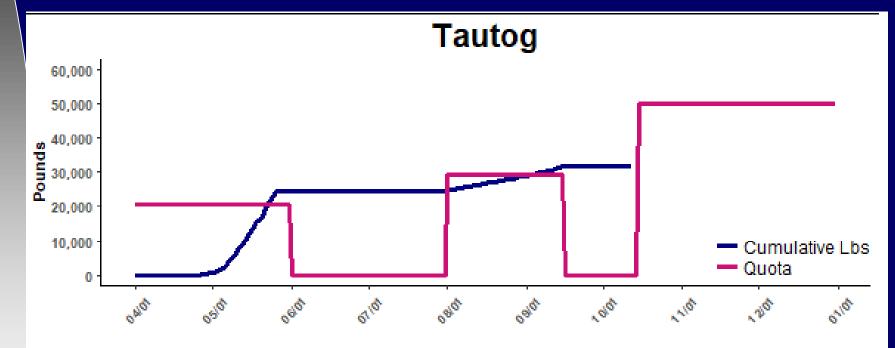


- Stock Status cont'd:
  - F estimated at 0.23 (target 0.28 threshold 0.49)





# Commercial Fishery Performance 2018: Early closures in each sub period to date



Status: Closed Total Quota: 49,888 Sub Period Quota: 6,648 Percent Remaining: -12 %



### <u>Tautog</u>

#### 2019 Commercial Management:

• **Proposal 1:** Review of management parameters (min. size, season, allocations, poss. limit).

Option 1: Status quo/maintain 2018 management.

Option	Min. Size	Season	Allocation	Possession Limit
<u>Option 1:</u> Status Quo	16"	April 1 – May 31	40%	10 fish/vsl/day
		June 1 – July 31		Closed
		Aug. 1 – Sept. 15	20%	10 fish/vsl/day
		Oct. 15 – Dec. 31	40%	10 fish/vsl/day



#### <u>Tautog</u>

#### 2019 Commercial Management:

- **Proposal 2:** Commercial Tagging Program
  - Result of Amendment 1 of the Tautog FMP
  - Main points: (see annotated regulations for full proposal)
    - All tautog commercially harvested in RI must be tagged at the time of harvest by the harvester
    - Tags will be issued to RI commercially licensed fishermen eligible to participate in the fishery
    - Tags are valid for 1 calendar year
    - Ordering form and process to be developed





#### • 2019 Recreational Management:

#### Option 1: Status quo/maintain 2018 management.

Option	Min. Size	Rec. and P/C Season	Poss. Limit
	16"	April 15 – May 31:	3 fish/person/day*
Oution A.		June 1 – July 31:	Closed
<u>Option 1:</u> Status Quo		Aug. 1 – 3 <sup>rd</sup> Sat. in Oct:	3 fish/person/day*
		3 <sup>rd</sup> Sat. in Oct. – Dec. 15:	5 fish/person/day* * max. 10 fish/vessel (n/a for P/C)







